


SHINEFINITY starter guide TO GET YOU GLAZING!



IN THIS QUICK STARTER GUIDE

you find everything you need to get started using **SHINEFINITY** with your clients straight away.





SHINEFINITY ZERO LIFT GLAZE

SHINE YOU CAN FEEL



UP TO 6 WEEKS LONG-LASTING COLOR GLOSS¹ ZERO LIFT • ZERO DAMAGE • NO-DRIP GEL CREAM TRUE-TO-TONE • RELIABLE COLOR RESULTS BALANCED pH TECHNOLOGY

¹Provided hair is washed 3x/week.



EXAMPLE: 30 g Crème + 30 g SHINEFINITY ACTIVATOR

MIXINA GUIDELINES

Choose your activator : **Brush & Bowl activator** for precision. **Bottle activator** for speed.

Apply to pre-shampooed

or dry hair. Develop up to **20 min.**



When fully developed

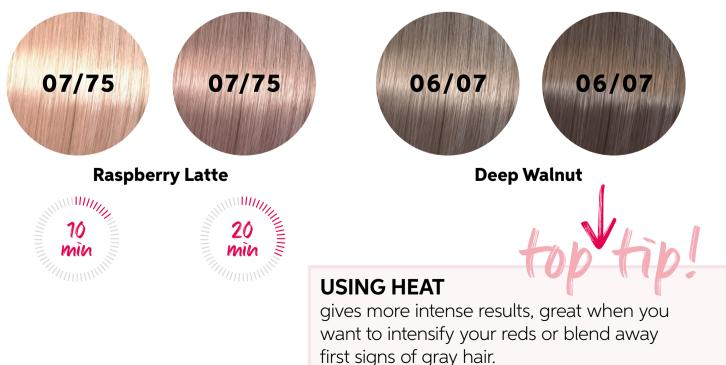
add some water and emulsify the color to avoid any skin staining.

Shampoo the hair, no post color treatment is needed. Use conditioner if the hair requires.

A FLEXIBLE FORMULA FOR adaptable results

With SHINEFINITY you can adapt your results depending on how you work with the product.

Expect softer result on pre-shampooed hair and shorter development times, without a compromise to the color result.







The **5-minute flash glaze service** is recommended for previously lightened hair for a visible result. These select shades at depth 8 and 9, with a higher dye concentration will deposit enough tone for a visual result only. Apply these shades to thoroughly towel-dried hair or dry hair. Keep in mind, the porosity, condition and lightness will affect overall results and longevity of the color vs. full development time of 20 minutes.



SERVICE RECOMMENDATIONS





A quick but versatile service. Ideal **in between** color appointments or to adjust or enhance blonde hair at the basin. Still getting the benefits of the healthy looking shine and irresistible hair feel.

Mixed with bottle activator and applied at the basin to towel-dried hair.

Develop for 10 min.*




Due to the shorter development time, you may SELECT A SHADE DEEPER THAN THE TARGET SHADE for more tonal results.



The three booster tones are ideal to expand the usage of the **SHINEFINITY** portfolio. Carefully formulated to suit the translucent character of the shades.








LEVEL 07/-06/ 6 g ______24 g LEVEL 05/ AND BELOW 12 g ______30 g

00/66 was used at different quantities in a level **09/, 07/, 05/** shade.

60 g

WARM



color essentials 61 "0" in front of the depth indicates: Minor tone

Depth

Major tone

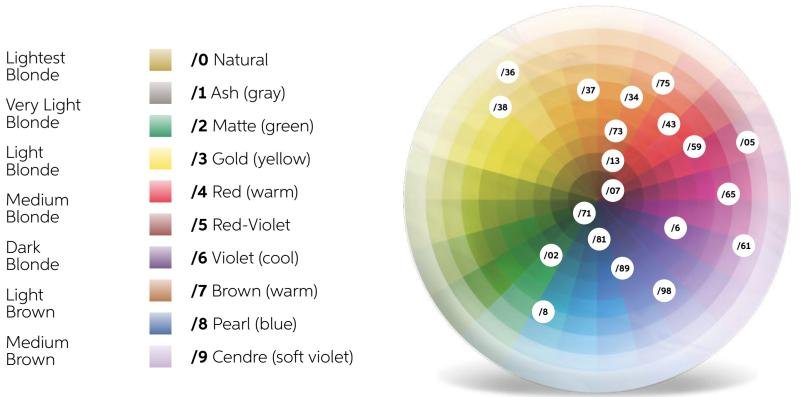
translucency

ZERO lift and

ZERO damage

Shade palette





SHINEFINITY Services

SHINEFINITY GLAZE	Use after blonding services. Standalone or on natural hair.	SHINEFINITY
SPEED GLAZE	Apply to towel-dried or dry hair. Ideal for in-between color appointments, and to adjust or enhance blonde hair. Apply to towel-dried hair.	SHINEFUNITY SHINEFUNITY SHINEFUNITY TI
CORRECTIVE GLAZE	For natural correction services. Balance moderate unevenness or darken without pre filling. Applying on dry hair, this will allow for maximum saturation.	ZERO URE CALLER ST.
FLASH GLAZE	Use when a tonal deposit is desired and longevity isn't a concern. Apply to towel-dried hair after a blonding service.	SHINEFINITY ZEROUTE GAZE ZEROUTE GAZE
BALANCING GLAZE	Use as a perfect complement when balancing lengths and ends while using Koleston Perfect or Illumina Color on the root. Apply your root color as usual, develop for 10 min and apply your SHINEFINITY target shade to the lengths and ends.	ZHINELMITY A

HERO SHADES TO GET YOU STARTED!



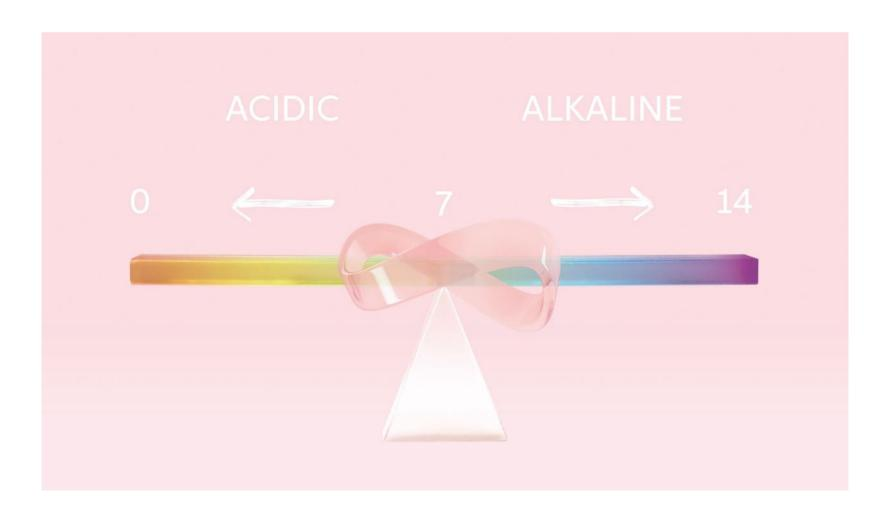
the basics

If you're wondering what pH is and why is it important for your hair, **we have all the answers!**

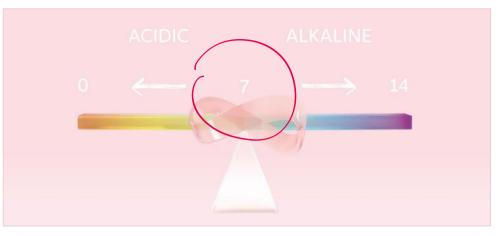
pH is used in everyday life as well as in hairdressing. It plays an important role in the strength of your hair but is also integral in hair color technology. Here's the science bit.

pH stands for **potential of hydrogen** and what that means is: it expresses the relative amount of free hydrogen ions in a solution. If there's more hydrogen ions in a solution it is **acidic**, while more hydroxyl ions make an **alkaline solution**.

Let's look at the basics. The pH shows how acidic or alkaline a substance is. The pH scale runs from 0 to 14, with 0-6 being the **acidic**, 7 being **neutral** and 8-14 being **alkaline**.







BALANCED pH

The balanced pH technology lies at the core of **SHINEFINITY**.

It operates in a controlled pH range. It starts slightly alkaline, at about pH 7-8.3, to facilitate proper color formation of the oxidative dyes.

Upon touch with the hair the pH slowly starts dropping, turning neutral/ acidic throughout the processing to preserve the hair's integrity, never dropping below a pH of 6.5.

By using oxidative dyes in balanced pH environment **SHINEFINITY** can offer a long-lasting color glaze result with zero lift and zero damage. The color result is also unique and different than that of an alkaline demi-permanent such Color Touch. It gives a translucent veil of color, shine and silky hair feel.

